

# The Effect Of Antifreeze Admixtures On Compressive Strength Of Concretes Subjected To Frost Action

Metin ARSLAN<sup>1</sup>, Mustafa ÇULLU<sup>2</sup>, Gökhan DURMUŞ<sup>3,</sup>

<sup>1</sup>Gazi University Faculty of Technology, 06500 Ankara,
 <sup>2</sup>Gümüşhane University Faculty of Civil Engineering, 29100, Gümüşhane
 <sup>3</sup>Gazi University Faculty of Technology, 06500 Ankara

Received: 28.07.2010 Accepted: 28.10.2010

## ABSTRACT

This study aims to determine the effect of antifreeze admixture used in the concrete subjected to frost action on the concrete compressive strength. Three groups of concrete samples of C30 class were prepared with antifreeze admixtures by using the mixture of 30% calcium nitrate and 5% hydroxy ethoxy amin (A), calcium nitrate (B), Polyhydroxy amine (C). Concrete samples are put in the freezer in a fresh state 15 min after the mixing. Samples are subjected to frost action in 0, -5, -10, -15 and -20°C degrees for 48 hours. On the concrete samples water cured after 48 hours, compressive strength tests of 28 day are conducted. Consequently, it is seen that with the increase of the set temperature that concrete is cured, compressive strength of concrete is decreased and among all types of antifreezes the maximum decrease is seen between 0 and  $-5^{\circ}C$  while the decrease in compressive strength is relatively less for -10, -15 and -20°C.

Keywords: Antifreeze, concrete production in cold weather, compressive strength.

## 1. INTRODUCTION

The fundamental operations such as preparation, mixing, transportation, pouring, consolidation of concrete and curing of concrete besides material properties of aggregates, cement, water and admixtures and concrete mixture ratios are the most significant criteria that affect the concrete strength [1, 2].

The hydration of Portland cement contains the reaction of calcium silicate and aluminate phases to produce hydrated products [3]. The high temperature during the cement hydration increases the hydration time. Similarly, the opposite situation, i.e. slow hydration temperature also increases the hydration time. American Concrete Institute (ACI), based on a study, stated that under the condition of the air temperature lower than 5 °C more than 3 days and less than 10°C for more than half of the 24hr period, concrete set process slows down and without some thermo

\*Corresponding author, e-mail: gdurmus@gazi.edu.tr

protection measures concrete does not harden[5,6]. Some protective measures are necessary during concrete hydration and these can be summarized as the increase of concrete inner temperature to a degree above 5°C by isolation materials or some other methods [7].

Companies do stay very distant to the protection of concrete with isolation materials in cold weathers depending on the structure type since the cost of application is very high. On the other hand, studies on the use chemical admixtures to prevent the freeze of the water inside the concrete have been continuing [8]. Chemical admixtures are defined as the materials added to the concrete during the mixing process in relatively small amount compared with the mass of cement in order to change some properties of fresh or hardened concrete [9]. Chemical admixtures, in liquid or solid state added to mortar or fresh concrete, which increase the initial hydration temperature and protect the concrete or mortar from frost action by decreasing the freezing temperature of water, are called concrete antifreezes [10].

There are various ways to protect concrete from cold weather. The protection by warming the concrete during casting or during setting by structural element heater, by covering the structure and by applying vapor cure to accelerate the hardening are among the common applications. However, these applications are expensive and the use of antifreeze to retard the freezing can be 1.2-1.5 times more economical than the above-mentioned ways of protection. Antifreeze admixtures lower the freezing point of water under 0°C and accelerate the hydration of cement however, the long term effects of antifreeze admixtures on concrete are not known [7].

In the literature, it has been found that voids in aggregates, cement paste and interfaces of aggregates are effective in the freeze of concrete. Concrete's affection from the frost action depends on the amount of voids that water can penetrate in the materials composing concrete [12-14]. In cold weather, water inside the voids in concrete freezes and the volume increases approximately 9%. Considering the fact that 91% of void volume of concrete is filled with water, great hydraulic pressure is created by the dilatation of water thus resulting in the cracking of hardened cement paste around aggregates [12, 15].

In the study of Topçu et al, the effect of antifreeze on hardened concrete was investigated. They found that in different groups of concretes with 0,17% antifreeze and without antifreeze produced by the use of NA3k chemical admixture with 0,5 % ratio, the positive effects of the use of antifreeze in concrete production in cold weathers on compressive strength are prominent when compared with the strength values without any antifreeze admixture. With the use of antifreeze there observed 3MPa (16%) increase in the compressive strength of 7-day [16].

Yıldırım et al studied the effect of antifreeze admixtures in cold weather conditions on the compressive strength of concrete experimentally. The extent of the effect of antifreeze admixtures on different types of cements (CEM I 42.5, CEM II/A-S and CEM II/B-S) used for concrete production was investigated. The study revealed that the use of concrete antifreeze had positive effects on the strength of concrete. In the study the samples were subjected to frost action between -4 and -7 for a day. They drew the conclusion that the applicability of the antifreeze is to be tested for lower temperatures [17].

The aim of the study is to investigate the effect of three different types of antifreeze admixture (30% calcium nitrate+5% hydroxy ethoxy amine mixtures, calcium nitrate, polyhydroxy amine) added in four different ratios (0%, 1% 1,5% and 2%) on the compressive strength of concrete under five different cold weather conditions (0 °C,  $-5^{\circ}$ C,  $-10^{\circ}$ C,  $-15^{\circ}$ C and  $-20^{\circ}$ C).

## 2. MATERIALS AND METHODS

### 2.1. Materials

In the study, there used the aggregates obtained from Kırşehir Obruk quarry with specific bulk density of 2.69, 2.71 and 2.74 g/cm<sup>3</sup> and grain size of 0-4, 4-11.2, 11.2-22.4 mm. In the mixtures CEM I 42.5 R, a product of Set Ankara cement factory, high amount of water reducer, super plasticizer that result in early high strength and water from city network were used. The physical, chemical and mechanical properties of the cement used in concrete productions are given in Table 1.

Table 1. The properties of CEM I 42.5R chemical, physical and mechanical

Component	%	Physical properties		
SiO <sub>2</sub> (%)	20,32	Setting time, Initial (min)		118
$Al_2O_3(\%)$	5,59	Setting time, Final (min)		177
$Fe_2O_3(\%)$	3,09	Hacim sabitliği (mm)		2
CaO (%)	62,50	Specific surface (blaine), (cm <sup>2</sup> /g)	Specific surface (blaine), (cm <sup>2</sup> /g)	
MgO (%)	1,74	Specific gravity (g/cm <sup>3</sup> )		3,09
SO <sub>3</sub> (%)	3,29			
Na <sub>2</sub> O (%)	0,34	Mechanical properties		Comp. strength (MPa)
K <sub>2</sub> O (%)	0,91		2. days	30,8
LOI, (%)	1,18		7. days	39,5
Insoluble residue, (%)	0,31		28.days	56,0

Furthermore, in the mixture there used three different types of antifreeze as 30% calcium nitrate + 5% hydroxy ethoxy amine mixture (A), calcium nitrate (B) and polyhydroxy amine (C). Some properties regarding the antifreezes are given in Table 2.

Additive no	Additive code	Chemical content		Properties
			Density	$: 1.25 \pm 0.03 \text{ kg/L}$
1	٨	30% calcium nitrate+	pH	: 6,00 - 6,50
1	А	5% hydroxy ethoxy amine mixture	Chloride	: ≤ %0,1 (TS EN 480–10), [18]
		mixture	Alkali content	: ≤ %10 (TS EN 480–12), [19]
		Calcium nitrate	Density	$: 1.25 \pm 0.03 \text{ kg/L}$
2	В		pН	: 6,00 - 8,00
Z	D		Chloride	$1 \le \%0,1$ (TS EN 480–10), [18]
			Alkali content	$1 \le \%10$ (TS EN 480–12), [19]
		Polyhydroxy amine	Density	$: 1.25 \pm 0.03 \text{ kg/L}$
3	С		pН	: 6,00 - 6,50
	C		Chloride	:≤ %0,1 (TS EN 480–10), [18]
			Alkali content	$1 \le \%10$ (TS EN 480–12), [19]

#### Table 2. The antifreeze type and properties

### 2.2. Methods

The study was conducted in two stages. In the first one after mixing concrete samples casted into 100x200 mm formworks were put into freezer within 15 minutes. In 2-4 hours the temperature inside the freezers lowered to the temperature that the samples will be subjected to. The samples were kept in the freezers with 0°C, -5°C, -10°C, -15°C, -20°C for 2 days. In the second stage, they were cured in the water with room temperature for 26 days.

#### 2.2.1. Test of aggregate

Grain size distribution of aggregates complies with TS 3530 EN 933-1/A1 [20] while specific bulk density with

TS 3529 [21] and specific gravity and water absorption test with TS EN 1097–6 [22].

## 2.2.2. Preparation of concrete mixture

The mixture of concrete was prepared according to TS 802 standard [23]. Concrete class of the samples is C30, water/cement ratio (w/c) is 0.52 and super plasticizers (SP) are 1% of cement weight. SP admixture was used by complying ASTM – C 494 Type F [24] and TS EN 934-2 [25] standards while antifreeze admixtures by complying TS 11746 [26]. Material amounts in  $m^3$  are given in Table3.

Materials	Туре	Specific gravity (gr/cm <sup>3</sup> )	Weight, (Kg)	Volume, (m <sup>3</sup> )	Aggregates ratio, (%)
Crushed sand	0-5	2,69	867	0,322	46,0%
Crushed sand-1	5-12	2,71	380	0,141	20,0%
Crushed sand-2	12-22	2,74	650	0,237	34,0%
Total Aggregates (kg)			1897	0,700	100,0
Cement	OPC 42,5	3,09	330	0,107	
Chemical admixture (1%)	SP	1,19	3,3	0,003	
Air				0,02	
Water	Network water	1	170	0,170	
Tota	l materials (kg)		2400,3	1,000	

## 2.2.3. Experiments of fresh concrete

The specific bulk density test, slump test, ve-be test and air content tests of freshly mixed concrete samples are conducted by complying with TS 2941 [27], TS EN 12350-2 [28], TS EN 12350-3 [29] and TS EN 12350-7 [30], respectively.

### 2.2.4. Experiments of hardened concrete

Twelve different types of concrete were produced by using three different antifreeze admixtures with different amounts (0,5% - 1% - 1,5% - %2). By preparing three samples from each group and using five different temperatures  $(0, -5, -10, -15 \text{ and } -20^{\circ}\text{C})$  to simulate the frost action for 48 hours in total 180 samples were

prepared for this study. Concrete samples complied with TS EN 12390–2 standard [31].

After kept in different temperatures for 48 hours, concrete samples were cured in a laboratory environment with  $20\pm2$  °C and 50-60% relative humidity in a curing pool for 26 days.

#### 2.2.5. Statistical evaluation

The results obtained from the samples with three antifreeze types (A,B and C), four different admixture ratios (0,5%, 1%, 1,5%, 2%) and five different set temperature  $(0, -5, -10, -15 \text{ and } -20^{\circ}\text{C})$  were evaluated by three factor variance analysis technique with repeated

measures. In the variance analysis technique to identify the differences among antifreeze type, admixture ratios and set temperatures Duncan multiple range test was used. Furthermore, nonlinear regression analyses were conducted to determine the changes in compressive strength by admixture ratio and set temperature. Nonlinear mathematical model equation is given in Eq.1.

$$Y = P_1(U,V) / P_2(U,V)$$
(1)

$$P_{1}(U,V) = B_{0} + B_{1}U + B_{2}U^{2} + B_{3}V + B_{4}UV + B_{5}V^{2}$$
$$P_{2}(U,V) = 1 + B_{6}U + B_{7}U^{2} + B_{8}V + B_{9}UV + B_{10}V^{2}$$

Here;

Y = The estimated values of compressive strength,

U = The value % of admixture amount V = The value of setting temperatures,

 $B_n$  = Equation coefficients.

#### 3. RESULTS AND DISCUSSION

#### 3.1. Results of Aggregates

According to sieve analysis values,  $A_{22.4}$ ,  $B_{22.4}$ ,  $C_{22.4}$ curves and granulometric curves depending on the maximum grain size are shown in Figure 1. The granulometry curve of the aggregate used in the mixture is seen between  $A_{22}$  and  $C_{22}$  curves. The physical properties of crushed aggregate and limit values are given in Table 4.

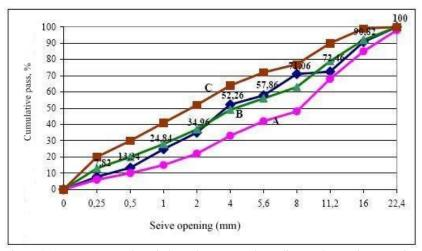


Figure 1. Aggregate granulmetric boundary curves depending on the maximum grain

## Table 4. The properties of coarse aggregate

		Aggregate	T''' 1	
Aggregate tests	0-4.	4-11.2	11.2-22.4	<ul> <li>Limits values</li> </ul>
Loose unit weight, (g/cm <sup>3</sup> )	4,14	4,325	4,10	
Dense unit weight, (g/cm <sup>3</sup> )	5,16	4,80	4,75	
Unit weight, (kg/dm <sup>3</sup> )	2,61	2,71	2,74	2,5-2,8 [33]
Water Absorption, (%)	1,0	0,42	0,37	1,00 [33]

As seen in Table 4, bulk density, unit weight and water absorption values show compliance with the literature.

#### **3.2. Results of Fresh Concrete**

The results obtained from fresh concrete tests are given in Table 5. The consistency of the freshly mixed concrete was determined as plastic.

An	tifreeze	Unit weight,	Slump,	Ve-Be,	Air content,	
Туре	Ratio, (%)	) $(kg/dm^3)$ (mm)		(sn)	(%)	
	0,5	2,384	80	10	1,9	
А	1	2,390	95	84	2,1	
11	1,5	2,395	100	8	2,3	
	2	2,399	115	3	2,4	
	0,5	2,383	70	12	2,1	
В	1	2,384	80	10	2,2	
D	1,5	2,386	95	5	2,4	
	2	2,391	100	4	2,6	
	0,5	2,384	80	11	2	
С	1	2,389	90	10	2,2	
	1,5	2,394	105	5	2,3	
	2	2,397	110	3	2,4	

Table 5. The properties of fresh concrete

The unit weight of concretes that contain normal aggregates ranges between 2, 2-2,4 kg/dm<sup>3</sup> [34, 35]. As seen in Table 5, the unit weights of fresh concretes had a range of 2,383- 2,399 kg/m<sup>3</sup>. With the increase in the ratio of antifreeze in the mixture, slump values and air content of the concrete increases while ve-be values decrease. This can be explained by the effect of the type of antifreezes.

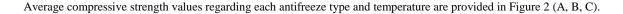
## 3.3. Results of hardened Concrete

## 3.3.1. Compressive strength

Explanatory statistics regarding the compressive strength of C30 concrete samples on 28th day are given in Table 6.

		strength values

	Antifreeze ratio (%)	_	Antifreeze type					
Temperat		Ν	А		В		С	
ure, (°C)		-	Mean (MPa)	Std. Deviation	Ort, (MPa)	Std. Deviation	Ort, (MPa)	Std. Deviation
	0.5	3	19,67	0,92	16,12	0,20	18,93	0,46
0	1	3	28,42	0,93	23,24	0,40	25,53	0,15
0 -	1.5	3	22,2	0,38	19,14	0,39	22,07	0,30
-	2	3	20,16	0,20	18,89	0,23	21,83	0,15
	0.5	3	17,53	0,23	15,09	0,25	16,71	0,14
-	1	3	18,64	0,75	16,23	0,12	18,13	0,12
-5 -	1.5	3	18,46	0,22	15,85	0,32	17,08	0,50
-	2	3	18,01	0,30	15,63	0,43	16,87	0,12
	0.5	3	17,29	0,17	14,95	0,14	16,23	0,13
10	1	3	17,64	0,19	15,39	0,07	16,81	0,19
-10 -	1.5	3	17,56	0,15	15,42	0,14	16,73	0,21
-	2	3	17,52	0,30	15,52	0,26	16,55	0,18
	0.5	3	17,23	0,19	14,82	0,12	15,93	0,09
-15 -	1	3	17,59	0,19	14,94	0,14	16,42	0,22
-13 -	1.5	3	17,45	0,28	15,24	0,14	16,09	0,49
-	2	3	17,22	0,05	15,47	0,22	16,1	0,06
	0.5	3	17	0,22	14,75	0,55	15,06	0,10
20	1	3	17,27	0,83	14,8	0,39	15,98	0,19
-20 -	1.5	3	17,13	0,15	15,04	0,33	15,49	0,20
-	2	3	17,1	0,16	15,25	0,13	15,51	0,12



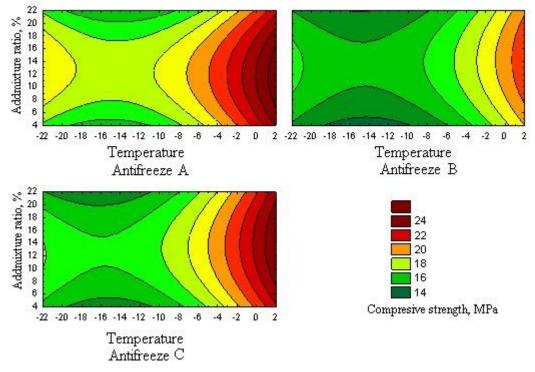


Figure 2. The value of compressive strength of additive A, B and C in concrete samples

In Figure 2, y axis is the admixture ratio while x-axis is the temperature of initial setting. For three types of antifreezes a color can be obtained by intersecting x and y-axes and from the scale on the right side of the figure color based compressive strength value can be found. The maximum compressive strength values are seen for all different admixture types in the samples that were subjected to  $0^{\circ}$ C (Fig.2). Besides, it is observed that with the decrease in temperature the compressive strength values decreased although until an optimum point the strength increased with increasing antifreeze ratio. However, it is seen that in high antifreeze ratio strength values started to decrease.

With the strength values obtained, three factor variance analyses were conducted regarding antifreeze type, admixture ratio and temperature. The analysis revealed that antifreeze, temperature, admixture ratio, antifreezetemperature and temperature-admixture ratio interactions are statistically significant ( $\alpha$ <0.05). In other words, it is seen that the compressive strength values change both with temperature and admixture ratio and these changes are significant. Furthermore, modal equations obtained through nonlinear regression analysis are given in Table 7.

Test	Regression	Equation		Model equation
Test	coeff., (r2)	Antifreeze	Degree	— Model equation
	0,966	А	2	Y=((17,58)-(0,242)*KM-(0,108)*KM <sup>2</sup> -(3,096)*PS-(0,108)*KM *PS+(0,167)*PS <sup>2</sup> ) / (1-(0,0195)*KM-(0,0066)*KM <sup>2</sup> -(0,1836) *PS- (0,0067)*KM*PS +(0,00953) )*PS <sup>2</sup>
Compressive strength	0,999	В	3	$\begin{split} \mathbf{Y} = & ((15,2) + (1,5) * \mathrm{KM} - (0,11) * \mathrm{KM}^2 - (0,005) * \mathrm{KM}^3 - (3,78) * \mathrm{PS} - \\ & (0,275) * \mathrm{KM} * \mathrm{PS} + (0,001) * \mathrm{KM}^2 * \mathrm{PS} + (0,323) * \mathrm{PS}^2 + \\ & (0,00785) * \mathrm{KM} * \mathrm{PS}^2 - (0,00835) * \mathrm{PS}^3) / (1 + (0,1) * \mathrm{KM} - \\ & (0,008) * \mathrm{KM}^2 - (0,00035) * \mathrm{KM}^3 - (0,25) * \mathrm{PS} - (0,02) * \mathrm{KM} * \mathrm{PS} \\ & + (0,00007) * \mathrm{KM}^2 * \mathrm{PS} + (0,02) * \mathrm{PS}^2 + (0,0005) * \mathrm{KM} * \mathrm{PS}^2 - \\ & (0,00053) * \mathrm{PS}^3) \end{split}$
Compr	0,986	С	3	Y=((16,89)-(1,234)*KM-(0,067)*KM <sup>2</sup> -(0,000064)*KM <sup>3</sup> - (3,212)*PS+(0,115)*KM*PS+(0,0062)*KM <sup>2</sup> *PS+(0,218)*PS <sup>2</sup> +(0, 0012)*KM*PS <sup>2</sup> -(0,005)*PS <sup>3</sup> ) / (1-(0,087)*KM-(0,0047)*KM <sup>2</sup> - (0,00002)*KM <sup>3</sup> -(0,203)*PS+(0,0074)*KM *PS+(0,000376)*KM <sup>2</sup> *PS+(0,014)*PS <sup>2</sup> +(0,00007)*KM*PS <sup>2</sup> - (0,00032)*PS <sup>3</sup> )

Table /	Non-linear	regression	modele
radic /.	Non-linear	10210331011	moucis

Y: The value compressive strength, KM: Ratio of admixture, PS: Setting temperature

The regression analysis shows that in all types of antifreeze there is a strong relationship between admixture ratio/ temperature and compressive strength.

## 4. RESULTS

For cold weather concrete casting there prepared samples with admixtures containing 30% Calcium nitrate and 5% hydroxy ethoxy amine mixture (A), Calcium nitrate (B), Polyhydroxy amine (C). After 2 days of frost action at 0, -5, -10, -15 and -20°C, the evaluation of the data obtained from compressive strength tests of 28 day revealed that

- For all temperatures and admixture ratios compressive strength of 28 day of the samples did not reach 30 MPa,
- The concrete samples subjected to 0°C had better strength values in all admixture ratios.
- For the antifreeze type A, the maximum compressive strength, 28,42 MPa, was observed at 0°C and at the concrete samples that had 1% antifreeze admixture.
- For the samples with antifreeze type A, there observed 40,18% decrease in compressive strength between the samples of 0°C and -20°C.
   85,64% of this decrease occurred between 0°C and -5°C while 14,36% of it was seen between 5°C and -20°C.
- For the antifreeze type B, the maximum compressive strength, 23,24 MPa, was observed at 0°C and at the concrete samples that had 1% antifreeze admixture.

- For the samples with antifreeze type B, there observed 36,53% decrease in compressive strength between the samples of 0°C and -20°C. 88,46% of this decrease occurred between 0°C and -5°C while 11,54% of it was seen between 5°C and -20°C.
- For the antifreeze type C, the maximum compressive strength, 25,53 MPa, was observed at 0°C and at the concrete samples that had 1% antifreeze admixture.
- For the samples with antifreeze type C, there observed 41,01% decrease in compressive strength between the samples of 0°C and -20°C.
   70,68% of this decrease occurred between 0°C and -5°C while 29,32% of it was seen between 5°C and -20°C.
- In the samples containing antifreeze type A for all temperatures, the samples with 1% admixture ratio gave the maximum compressive strength,
- In the samples containing antifreeze type B, for 0°C and -5°C the samples with 1% admixture ratio, for -10°C, -15°C and -20°C the ones with 2% admixture ratio gave the maximum compressive strength,
- In the samples containing antifreeze type C, for all temperatures, the samples with 1% admixture ratio gave the maximum compressive strength,
- For all types of antifreeze, the decrease in the compressive strength was the maximum between 0°C and -5°C the decrease was relatively less among 5°C, -10°C, -15°C and -20°C,
- It is seen that there observed 1% increase in the compressive strength of the samples subjected to 0°C and -5°C and similarly 2 % increase in

that of the samples subjected to  $-10^{\circ}$ C,  $-15^{\circ}$ C and  $-20^{\circ}$ C for the cases of the admixture with calcium nitrate.

As a conclusion, it is seen that in the concrete production in cold weathers, the use of antifreeze is effective but not sufficient to protect the concrete from frost action. Beside the use of antifreeze some other protective measures should be used.

## ACKNOWLEDGEMENTS

In this study, project 07/2008–14 code "Determination Effect of Antifreeze Admixture on Durability Of Concrete" that support the work of the Scientific Research Projects of Gazi University (BAP), I offer my thanks.

## REFERENCES

- [1] Arslan, M., "Concrete (Casting, Formwork, Durability)", *Atlas Publication*, İstanbul , s:1-216, (2001).
- [2] Arslan, M., Subaşı, S., "The Effects of Controlled-Permeable Formworks on the Surface Hardness of the Concrete", *J. Fac. Eng. Arch.Gazi Univ.* 23(4), 885-894, 2008.
- [3] Ramachandran, V. S., Beaudoin James, J., "Handbook of Anaylitical Techniques in Concrete Science and Technology", *Noyes Publication*, New Jersey, 2-16, (2001).
- [4] Nmai, C., K., "Cold Weather Concreting Admixtures", Cement end Concrete Composites, *Great Britain*, 20 :121-128, (1998).
- [5] ACI Committee 306, ACI 306.R-88, "Cold Weather Concreting", *American Concrete Institute*, Detroit, Michigan, (1988).
- [6] Korhonen, C.,J., "Expendient Low-Temperature Concrete Admixtures for Army", US Army Corps of Engineers, *Cold Regions Research&Engineering Laboratory*, Special Report, 99-17, (1999).
- [7] Picketh, G., "Flow of Moisturein Hardened Cement During Freezing", *Highway Research Board*, 32 276-284, (1953).
- [8] TS EN 206-1/A1 "Concrete Part-1: Specification, performance, production and conformity", *Türk Standartlart Enstitüsü*, (2006).
- [9] TS 11746 "Chemical Admixtures for Concrete Antifreezing Agents for Concrete", *Türk Standartları Enstitüsü*, (1995).

- [10] Ramachandran, V.S., Concrete Admixtures Handbook, *Noyes Publications*, Inc. New Jersey, U.S.A., Second Edition, (1995).
- [11] Prado, P.J., Balcom, B.J., Beyea, T.W., Armstrong, R.L., Grattan-Bellew, P.E., "Concrete Freze/Thaw as Studied by Magnetic Resonance Imagine", *Cement* and Concrete Research, 28(2) 261-270, (1998).
- [12] Pigeon, M., Gagne, R., Aitcin, P.C. and Banthia, N., "Freezing and Thawing Tests of High Strength Concretes", *Cement and Concrete Research*, 21(5) 844-852, (1991).
- [13] Cai, H., Liu, X., "Freze-Thaw Durability of Concrete: Ice Formation Process in Pores, *Cement* and Concrete Research, 28(9) 1281-1287, (1998).
- [14] Arslan, M., Subaşı, S. ve Durmuş, G., "The effect of formwork surfaces on capillarity and frost resistance of concrete cover", *Ready Mixed Concrete*, 50: 60-66, (2002). [In Turkish]
- [15] Topçu, İB., Işıkdağ, B., Tatar, Ö., "The effect of Hardened Concrete Properties used of Chemical Admixtures in the Production Ready Mixed Concrete in Eşkişehir", *Pamukkale University Journal of Engineering Sciences*, 1(12) 21-26, (2006).
- [16] Yıldırım, H., Pekmezci, B., Y., Ardaç, V., "The Effect of Concrete Compressive Strength use of Concrete Antifreeze Contribution", *Journal of Construction Chemicals Sector*, 1; 66-69, (2007).
- [17] TS EN 480-10, "Admixtures for Concrete, Mortar and Grout-Test Methods-Part 10: Determination of Water Soluble Chloride Content", *Turkish Standard*, (2010).
- [18] TS EN 480-12, "Admixtures for Concrete, Mortar and Grout-Test Methods-Part 12: Determination of the Alkali Content of Admixtures", *Turkish Standard*, (2010).
- [19] TS 3530 EN 933-1/A1, "Tests for geometrical properties of aggregates - Part 1: Determination of particle size distribution-Sieving method", *Turkish Standard*, (2007).
- [20] TS 3529, "Test Method for Determination of the Unit Weight of Aggregates for Concrete", *Turkish Standard*, (1980).
- [21] TS EN 1097-6, "Tests for Mechanical and Physical Properties of Aggregates-Part 6: Determination of Particle Density and Water Absorption", *Turkish Standard*, (2002).
- [22] TSE 802 "Design Concrete Mixes", *Turkish Standard*, 1-26, (2009).

306

- [23] ASTM C-494 "Standard Specification for Chemical Admixtures for Concrete" Annual Book of ASTM Standards, Annual Book of ASTM Standards, Concrete and Mineral Aggregates, Philadelphia, PA, USA, American Society for Testing and Materials, 4 (2) 251-259, (1999).
- [24] TS EN 934-2 "Admixtures For Concrete, Mortar and Grout-Part 2: Concrete Admixtures; Definitions, Requirements, Conformity, Marking and Labelling", *Turkish Standard*, 1-29, (2010).
- [25] TS 11746 "Chemical Admixtures for Concrete Antifreezing Agents for Concrete", *Turkish Standard*, 1-14, (1995).
- [26] TS 2941, "Determination of Unit Weight, Yield and Air Content of Fresh Concrete By Weighting Procedure", *Turkish Standard*, (1978).
- [27] TS EN 12350-2, "Testing fresh concrete-Part 2: Slump test", *Turkish Standard*, (2010).

- [28] TS EN 12350-3, "Testing fresh concrete Part 1: Vebe test", *Turkish Standard*, (2010).
- [29] TS EN 12350-7, "Testing fresh concrete Part 7: Air content - Pressure methods", *Turkish Standard*, (2010).
- [30] TS EN 12390-2, "Testing hardened concrete Part 2: Making and curing specimens for strength tests", *Turkish Standard*, (2010).
- [31] TS EN 12390-3, "Testing hardened concrete Part 3
   Compressive strength of test specimens", *Turkish Standard*, (2010).
- [32] Durmuş G., Şimşek O., Dayı M., "The Effects of Coarse Recycled Concrete Aggregates on Concrete Properties", J. Fac. Eng. Arch.Gazi Univ, 24(1) 183-189, (2009).
- [33] Erdoğan T., "Concrete", METU, Ankara, (2003).
- [34] Topçu. B. İ, "Building Materials and Concrete", Eşkişehir (2006).